Lowndes County by the Numbers

How Do We Compare with Peer and Aspirant Communities?

2019 Report

Cynthia Royal Tori, Ph.D. Atilla Cseh, Ph.D.





CENTER for BUSINESS & ECONOMIC RESEARCH

Purpose of the report

- Use benchmarks to assess economic performance against peer and aspirant communities
- Provide an objective foundation for developing strategic planning and growth strategies

Peer and Aspirant Communities

City	County	State
Dothan	Houston	AL
Opelika	Lee	AL
Decatur	Morgan	AL
Athens	Clarke	GA
Rome	Floyd	GA
Perry	Houston	GA
Valdosta	Lowndes	GA
Bowling Green	Warren	KY
Monroe	Ouachita	LA
Alexandria	Rapides	LA
Hattiesburg	Forrest	MS
Nashville	Nash	NC
Goldsboro	Wayne	NC
Florence	Florence	SC
Clarksville	Montgomery	TN



Identify Benchmarks

People Indicators

- Educational Attainment
- Population Growth
- Poverty Rate
- Old Age Dependency

Job Indicators

- Private Jobs
- Knowledge Jobs
- Unemployment rate
- Median Income
- Average Weekly Wage

Desired Outcomes

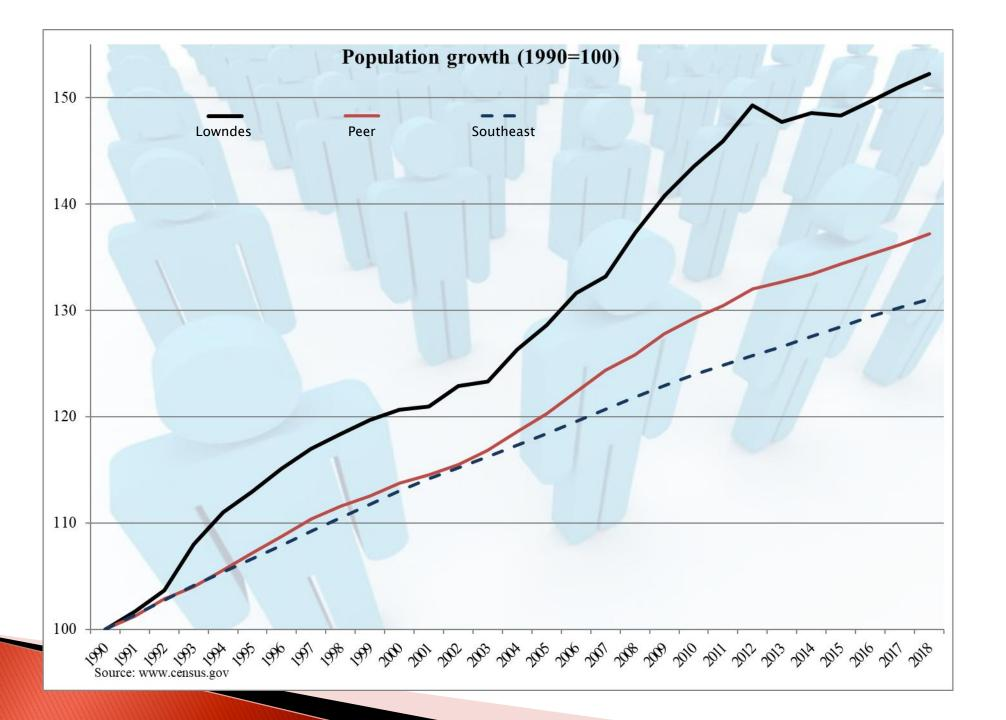
- Economic Growth
- Economic Prosperity

People Indicators

People Indicators

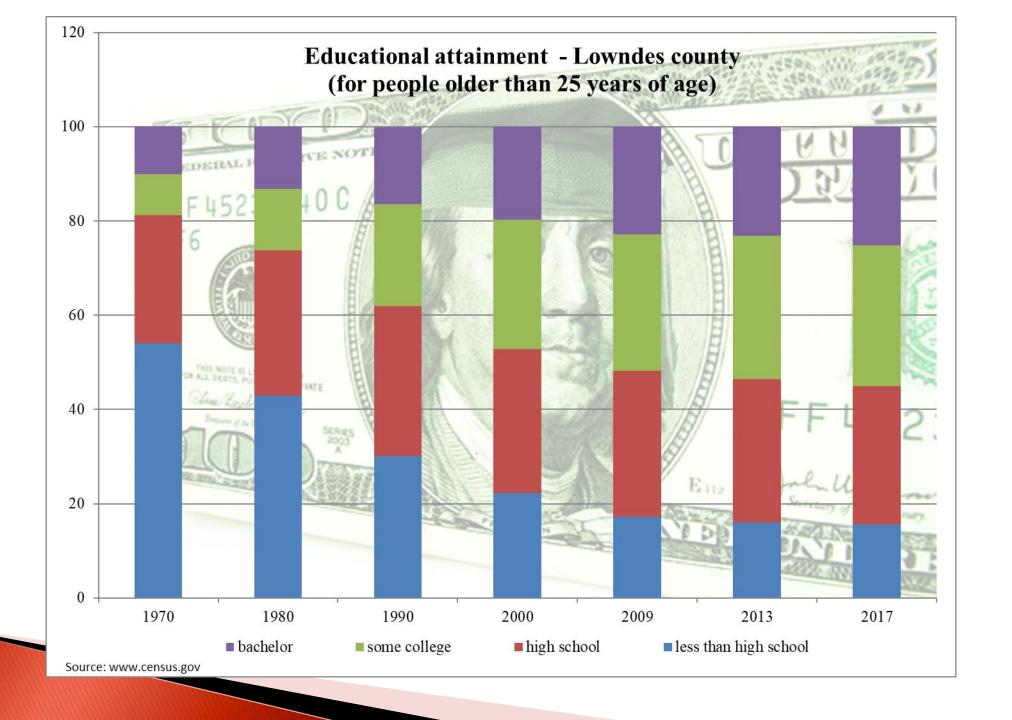
- Educational Attainment
- Population Growth
- Poverty Rate
- Old AgeDependency

- reflect the demographic foundations of the communities
- measure how wellprepared the people in the community are for work.



Rank	county	state	Po	opulation growth (2010-2018)
1	Montgomery	TN		18.9%
2	Lee	AL		16.4%
3	Warren	KY		14.8%
6	Lowndes	GA		6.0%
	Average			5.2%
14	Rapides	LA		-0.9%
15	Nash	NC		-1.9%
Source: www.c	ensus.gov			

Lowndes Rank 2011 5th 2014 5th 2018 6th



			High school diploma or higher
Rank	County	state	(2013-2017)
1	Montgomery	TN	91.8%
2	Houston	GA	90.7%
3	Lee	AL	90.0%
	Average		86.0%
11	Lowndes	GA	84.4%
14	Morgan	AL	82.6%
15	Floyd	GA	80.6%
Source: www.cen	sus.gov		

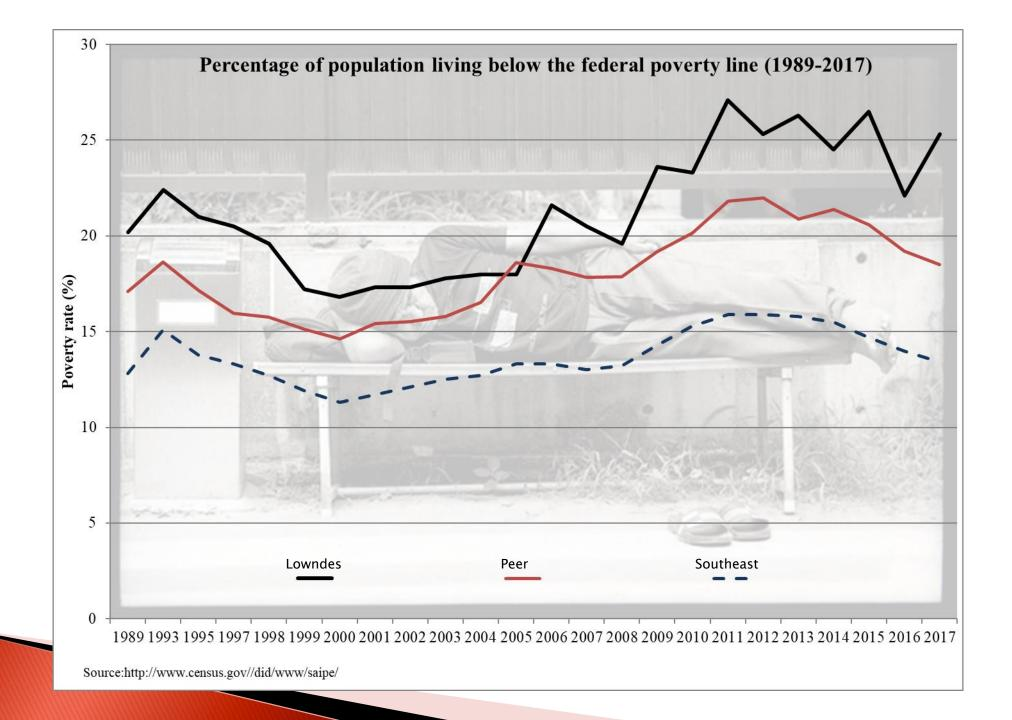
Lowndes Rank
2011 8th
2014 6th
2018 11th

Although Lowndes rank unchanged but rank improved

Rank	County	State	Bachelor degree or more (2013-2017)
Kalik			
1	Clarke	GA	41.3%
2	Lee	AL	34.9%
3	Warren	KY	30.4%
	Average		25.3%
7	Lowndes	GA	25.2%
14	Rapides	LA	20.1%
15	Wayne	NC	19.7%
Source: www.co	ensus.gov		

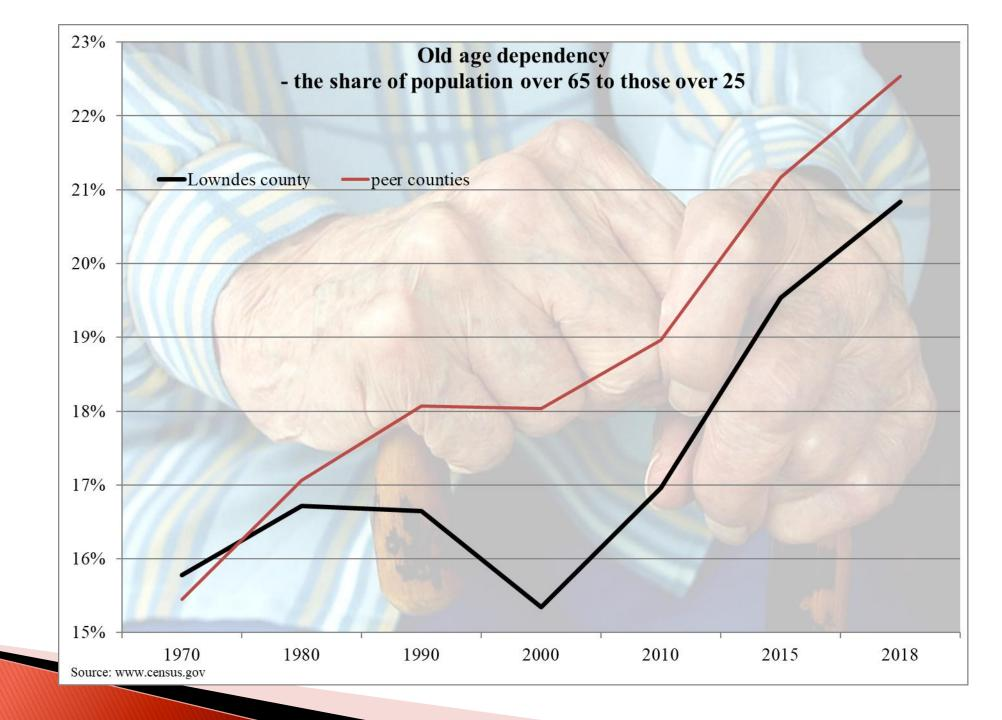
Lowndes Rank 2011 7th 2014 7th 2017 8th

Percent increased over time



			Poverty rate
Rank	county	state	(2017)
1	Montgomery	TN	12.8%
2	Houston	GA	13.0%
3	Morgan	AL	14.8%
	Average		18.9%
14	Lowndes	GA	25.3%
15	Clarke	GA	26.6%
Source: www.co	ensus.gov/hhes/www.		

Lowndes Rank 2011 14th 2014 13th 2018 12th



			Old age dependency
Rank	County	State	(2018)
1	Montgomery	TN	14.9%
2	Clarke	GA	19.3%
5	Lowndes	GA	20.8%
	Average		22.4%
14	Houston	AL	25.7%
15	Nash	NC	26.7%
Source: www.c	census.gov		

Lowndes Rank 2011 3rd 2014 5th 2018 5th People Indicator rank for the Lowndes County community declined for the first time since the 2011 report.

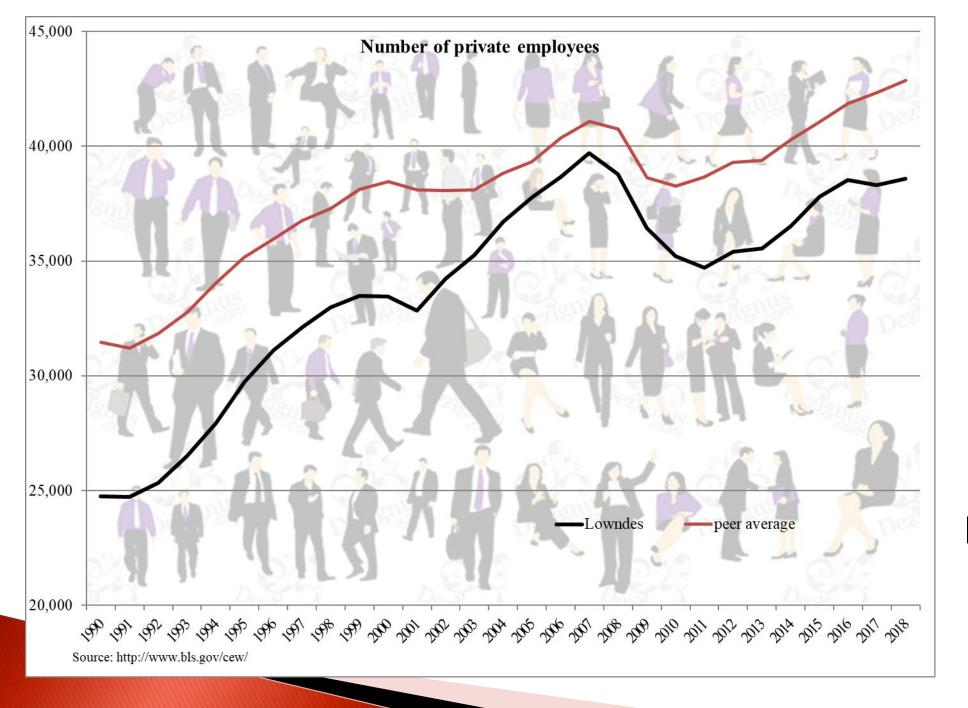
	People Indicators					
				Previous		
Rank	City	County	State	Rank		
1	Clarksville	Montgomery	TN	1		
2	Perry	Houston	GA	2		
3	Opelika	Lee	AL	3		
4	Bowling Green	Warren	KY	4		
5	Athens	Clarke	GA	5		
6	Hattiesburg	Forrest	MS	10		
7	Valdosta	Lowndes	GA	6		
8	Dothan	Houston	AL	9		
9	Monroe	Ouachita	LA	7		
10	Alexandria	Rapides	LA	12		
11	Florence	Florence	SC	8		
12	Decatur	Morgan	AL	13		
13	Rome	Floyd	GA	11		
14	Nashville	Nash	NC	15		
15	Goldsboro	Wayne	NC	14		

Job Indicators

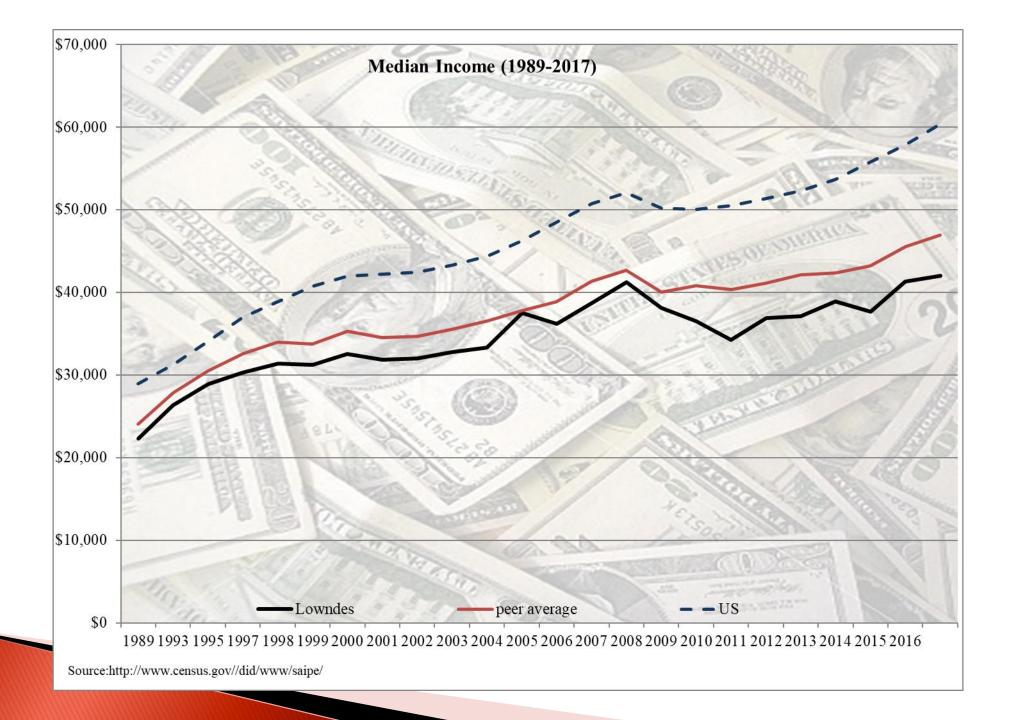
Job Indicators

- Private Jobs
- Knowledge Jobs
- Unemployment rate
- Median Income
- Average Weekly Wage

Indicators that reflect the workforce foundations of the communities.

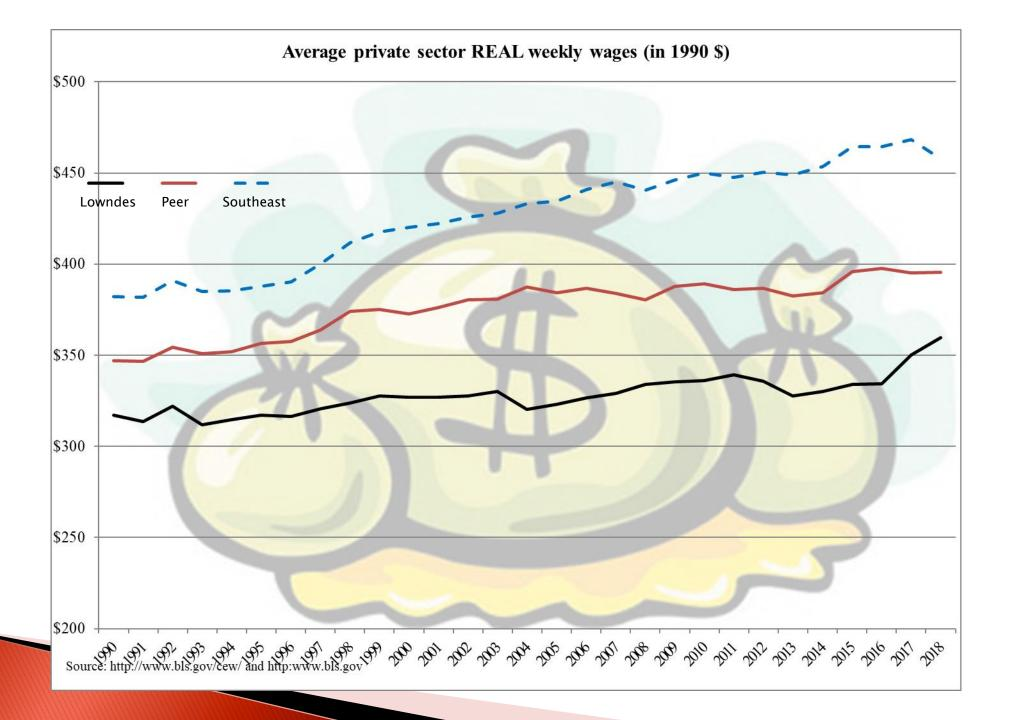


Lowndes Rank 2011 8th 2014 10th 2018 10th



			Median household
Rank	county	state	income (2017)
1	Houston	GA	\$59,291
2	Montgomery	TN	\$57,431
3	Lee	AL	\$51,372
	Average		\$46,589
12	Lowndes	GA	\$42,019
14	Clarke	GA	\$39,901
15	Forrest	MS	\$39,394
Source: www.c	ensus.gov/hhes/www.		

Lowndes Rank
2011 11th \$38,143
2014 12th \$36,920
2018 12th \$41,331



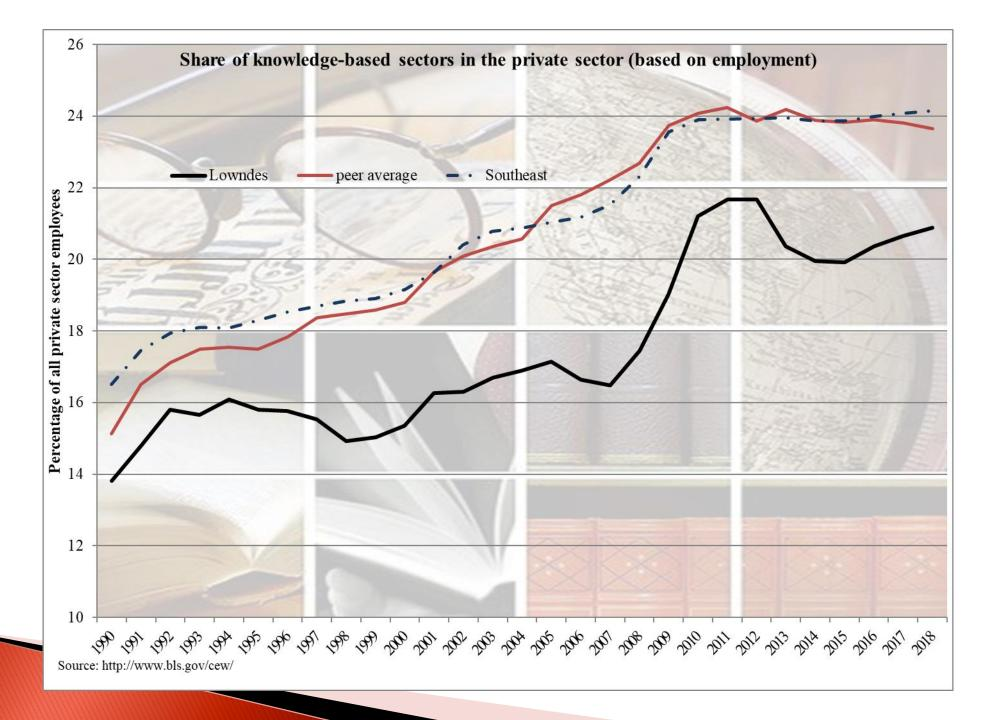
			Average Weekly
Rank	County	State	Wage (2018)
1	Morgan	AL	\$876
2	Floyd	GA	\$817
3	Warren	KY	\$816
	Average		\$755
13	Lowndes	GA	\$691
14	Houston	GA	\$681
15	Lee	AL	\$662
Source: www.b	ls.gov/cew		

Lowndes Rank

2011 15th

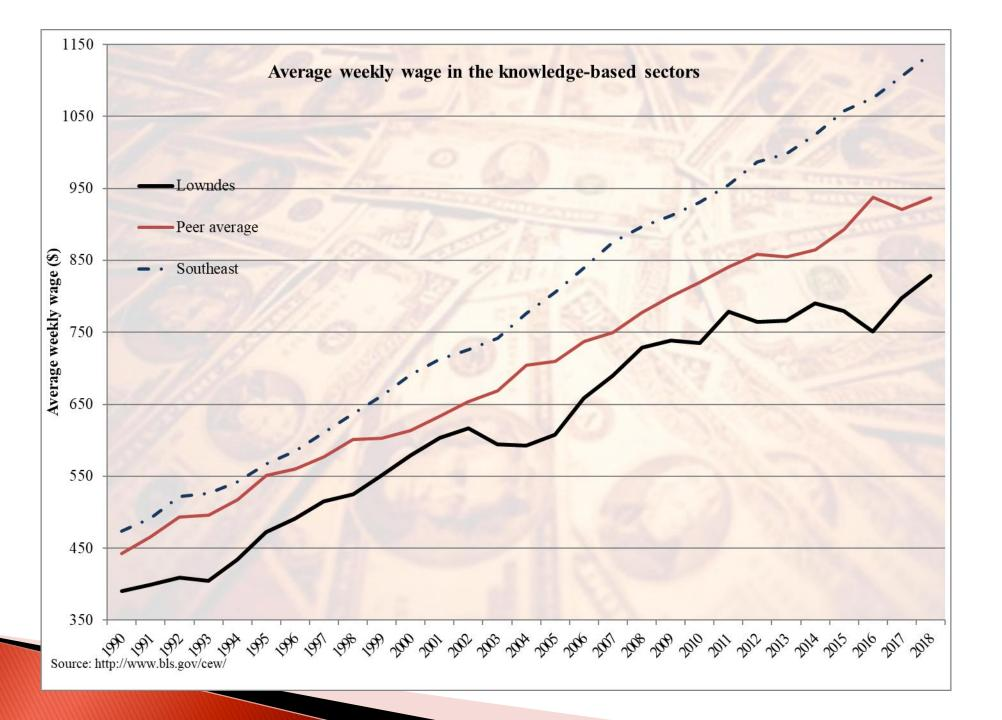
2014 14th

2018 14th



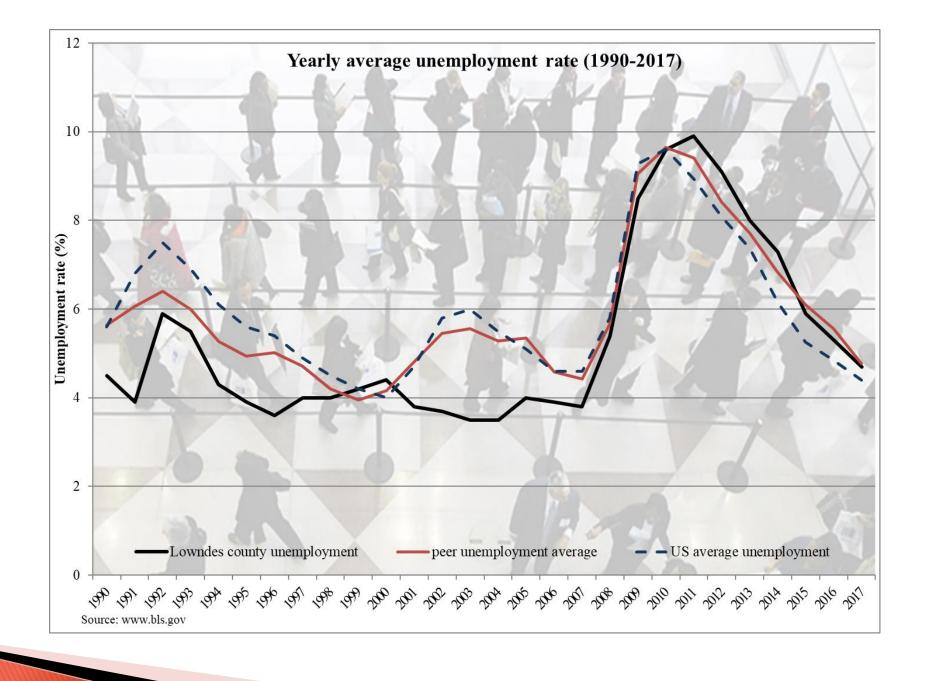
			Share of knowledge-based
Rank	County	State	jobs (2018)
1	Ouachita	LA	33.3%
2	Rapides	LA	32.4%
3	Florence	SC	26.9%
	Average		23.5%
12	Lowndes	GA	20.9%
14	Morgan	AL	15.8%
15	Lee	AL	14.2%
Source: www.b	ls.gov/cew		

Lowndes Rank
2011 13th 19.0%
2014 13th 20.4%
2018 12th 20.7%



			Knowledge sector average
Rank	County	State	weekly wage (2018)
1	Forrest	MS	\$1,128
2	Houston	AL	\$1,081
3	Clarke	GA	\$1,045
	Average		\$930
14	Lowndes	GA	\$829
15	Wayne	NC	\$779
Source: www.b	ls.gov/cew		

Lowndes Rank 2011 11th \$739 2014 13th \$767 2018 14th \$797



Rank	County	State	Unemployment rate (2018)
1	Morgan	AL	3.5%
2	Lee	AL	3.6%
3	Warren	KY	3.7%
9	Lowndes	GA	4.1%
	Average		4.2%
14	Ouachita	LA	5.2%
15	Rapides	LA	5.3%
Source: www.b	ols.gov		

Lowndes Rank 2011 6th 8.1% 2014 10th 8.0% 2018 7 4.7% Jobs Indicator rank for Lowndes County remains unchanged since the 2014 report.

Job Indicators									
				Previous					
Rank	City	County	State	Rank					
1	Bowling Green	Warren	KY	1					
2	Rome	Floyd	GA	7					
3	Dothan	Houston	AL	8					
3	Decatur	Morgan	AL	2					
5	Athens	Clarke	GA	5					
5	Florence	Florence	SC	3					
7	Perry	Houston	GA	11					
7	Clarksville	Montgomery	TN	5					
9	Monroe	Ouachita	LA	4					
9	Hattiesburg	Forrest	MS	15					
11	Alexandria	Rapides	LA	9					
12	Opelika	Lee	AL	9					
13	Nashville	Nash	NC	12					
14	Goldsboro	Wayne	NC	15					
15	Valdosta	Lowndes	GA	15					

Overall Rankings										
Rank 2019	City	County	State	Rank 2018	Rank 2015	Rank 2011				
1	Bowling Green	Warren	KY	1	1	2				
2	Clarksville	Montgomery	TN	2	5	5				
3	Perry	Houston	GA	7	3	1				
4	Athens	Clarke	GA	3	2	3				
5	Dothan	Houston	AL	9	6	7				
6	Opelika	Lee	AL	6	6	10				
6	Decatur	Morgan	AL	8	8	12				
8	Rome	Floyd	GA	10	13	13				
8	Hattiesburg	Forrest	MS	13	11	9				
10	Florence	Florence	SC	5	9	8				
11	Monroe	Ouachita	LA	4	4	6				
12	Alexandria	Rapides	LA	12	10	4				
13	Valdosta	Lowndes	GA	11	12	11				
14	Nashville	Nash	NC	14	15	14				
15	Goldsboro	Wayne	NC	15	14	15				

Lowndes County by the Numbers

2019 Report





CENTER for BUSINESS & ECONOMIC RESEARCH