

ENROLLMENT NEWSLETTER FOR SPRING 2021

VALDOSTA STATE UNIVERSITY | OFFICE OF INSTITUTIONAL RESEARCH



1500 N. Patterson St. Valdosta, GA 31698 | Phone (229) 333-7831

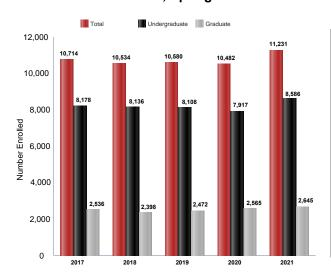
https://www.valdosta.edu/administration/institutional-research/

This information has been compiled by the Office of Institutional Research in an effort to provide useful and timely information to the Valdosta State University community. This information will be updated each semester, upon the availability of official data. Please contact the Office of Institutional Research with any questions regarding this publication.

SPRING 2021 ENROLLMENT

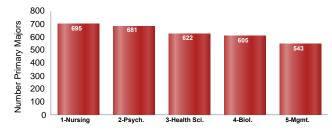
Total Enrollment, Spring 2017-2021

Total Enrollment by Gender and Ethnicity, Spring 2021



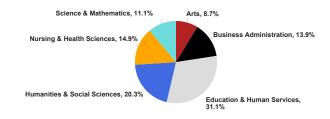
Ethnicity	Female	Female %	Male	Male %	Total	Total %
American Indian or Alaska Native	13	0.2%	5	0.1%	18	0.2%
Asian	104	1.4%	76	2.1%	180	1.6%
Black or African American	2,935	38.3%	1,273	35.7%	4,208	37.5%
Hawaiian/Pacific Islander	13	0.2%	2	0.1%	15	0.1%
Hispanic	625	8.2%	308	8.6%	933	8.3%
Multiracial	301	3.9%	137	3.8%	438	3.9%
Unknown	37	0.5%	25	0.7%	62	0.6%
White	3,640	47.5%	1,737	48.8%	5,377	47.9%
Total	7,668	100.0%	3,563	100.0%	11,231	100.0%

Total Enrollment by 5 Largest Declared Majors, Spring 2021



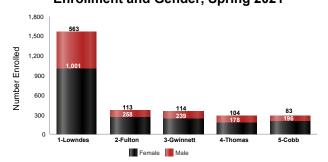
Note: Abbreviations used for space saving.

Total Enrollment by College, Spring 2021

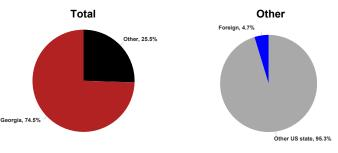


Note: The College of Humanities & Social Sciences includes undecided majors. Pre-business students are included in Business Administration. Pre-nursing students are included in Nursing.

Total Enrollment by Georgia Counties with Highest Enrollment and Gender, Spring 2021



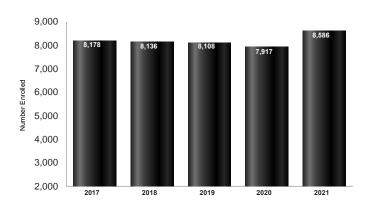
Total Enrollment by Residency, Spring 2021



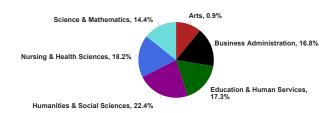
Note: Other includes Other U.S. State and Foreign students.

Source: VSU OIR Analysis of ADC Enrollment, March 2021.

Undergraduate Enrollment, Spring 2017-2021

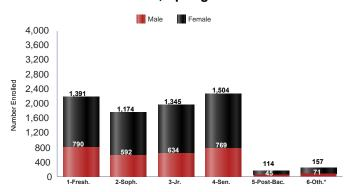


Undergraduate Enrollment by College, Spring 2021



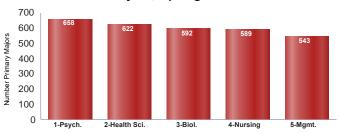
Note: The College of Humanities and Social Sciences includes undecided majors. Pre-business students are included in Business Administration. Pre-nursing students are included in Nursing.

Undergraduate Enrollment by Classification and Gender, Spring 2021



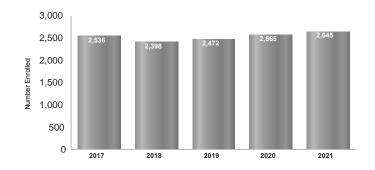
*Includes Joint Enrolled,Transient and Other. Abbreviations used for space saving.

Undergraduate Enrollment by 5 Largest Declared Majors, Spring 2021

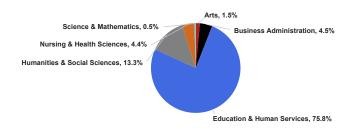


Note: Abbreviations used for space saving.

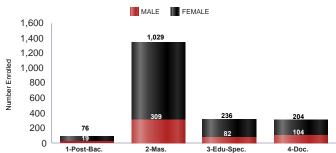
Graduate Enrollment, Spring 2017-2021



Graduate Enrollment by College, Spring 2021

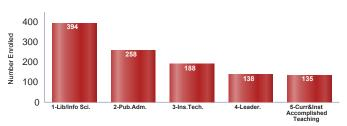


Graduate Enrollment by Classification and Gender, Spring 2021



Note: Abbreviations used for space saving.

Graduate Enrollment by 5 Largest Declared Majors, Spring 2021

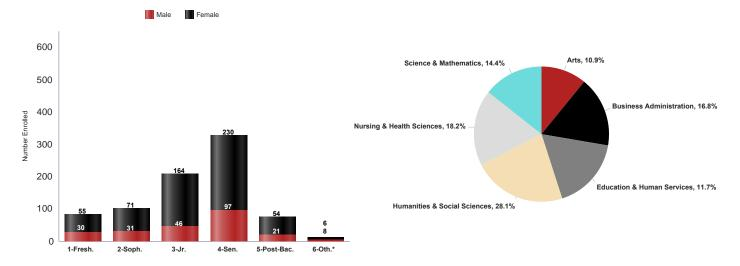


Note: Abbreviations used for space saving.

Source: VSU OIR Analysis of ADC Enrollment, March 2021.

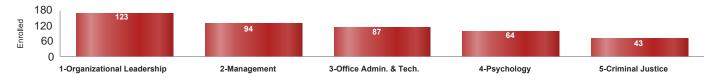
Undergraduate Adult Learners by Classification and Gender, Spring 2021

Undergraduate Adult Learners by College, Spring 2021

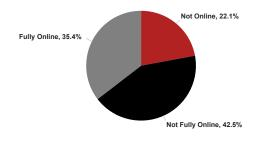


*Includes Joint Enrolled and Transient

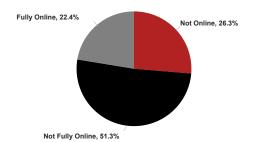
Undergraduate Adult Learners by 5 Largest Declared Majors, Spring 2021



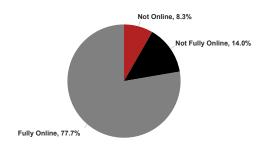
Total Enrollment for Distance Learning, Spring 2021



Undergraduate Enrollment for Distance Learning, Spring 2021



Graduate Enrollment for Distance Learning, Spring 2021



Source: VSU OIR Analysis of ADC Enrollment, March 2021.