

ENROLLMENT NEWSLETTER FOR FALL 2020

VALDOSTA STATE UNIVERSITY | OFFICE OF INSTITUTIONAL RESEARCH





1500 N. Patterson St. Valdosta, GA 31698 | Phone (229) 333-7831

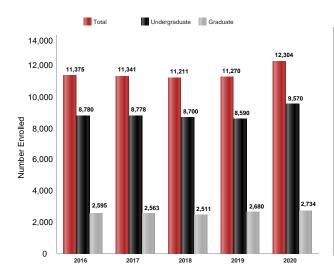
https://www.valdosta.edu/administration/institutional-research/

This information has been compiled by the Office of Institutional Research in an effort to provide useful and timely information to the Valdosta State University community. This information will be updated each semester, upon the availability of official data. Please contact the Office of Institutional Research with any questions regarding this publication.

FALL 2020 ENROLLMENT

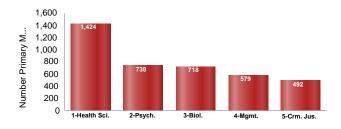
Total Enrollment, Fall 2016-20

Total Enrollment by Gender and Ethnicity, Fall 2020



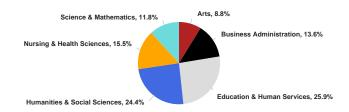
Ethnicity	Female	Female %	Male	Male %	Total	Total %
American Indian or Alaska Native	13	0.2%	5	0.1%	18	0.1%
Asian	115	1.4%	84	2.1%	199	1.6%
Black or African American	3,252	38.8%	1,431	36.5%	4,683	38.1%
Hawaiian/Pacific Islander	14	0.2%	2	0.1%	16	0.1%
Hispanic	677	8.1%	341	8.7%	1,018	8.3%
Multiracial	336	4.0%	166	4.2%	502	4.1%
Unknown	36	0.4%	25	0.6%	61	0.5%
White	3,937	47.0%	1,870	47.7%	5,807	47.2%
Total	8,380	100.0%	3,924	100.0%	12,304	100.0%

Total Enrollment by 5 Largest Declared Majors, Fall 2020



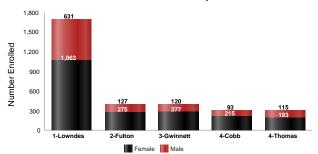
Note: Abbreviations used for space saving.

Total Enrollment by College, Fall 2020

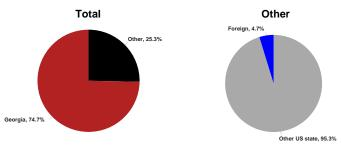


Note: The College of Humanities & Social Sciences includes undecided majors. Pre-business students are included in Business Administration. Pre-nursing students are included in Nursing.

Total Enrollment by Georgia Counties with Highest Enrollment and Gender, Fall 2020



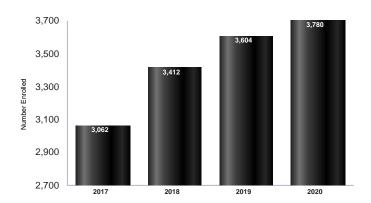
Total Enrollment by Residency, Fall 2020



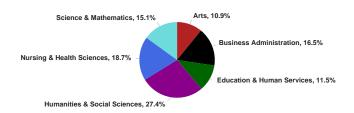
Note: Other includes Other U.S. State and Foreign students.

Source: VSU OIR Analysis of ADC Enrollment, November 2020.

Undergraduate Enrollment, Fall 2016-20

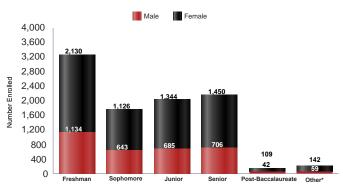


Undergraduate Enrollment by College, Fall 2020



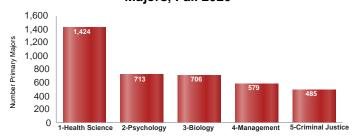
Note: The College of Humanities and Social Sciences includes undecided majors. Pre-business students are included in Business Administration. Pre-nursing students are included in Nursing.

Undergraduate Enrollment by Classification and Gender, Fall 2020



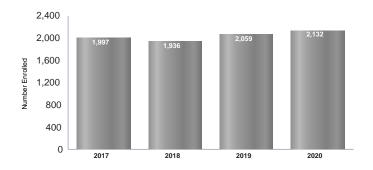
*Includes Joint Enrolled,Transient and Other. Abbreviations used for space saving.

Undergraduate Enrollment by 5 Largest Declared Majors, Fall 2020

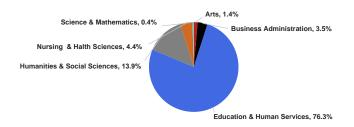


Note: Abbreviations used for space saving.

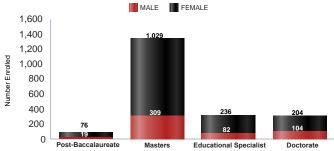
Graduate Enrollment, Summer 2016-20



Graduate Enrollment by College, Fall 2020

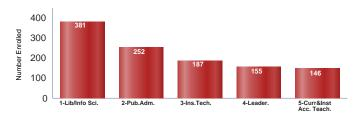


Graduate Enrollment by Classification and Gender, Fall 2020



Note: Abbreviations used for space saving.

Graduate Enrollment by 5 Largest Declared Majors, Fall 2020

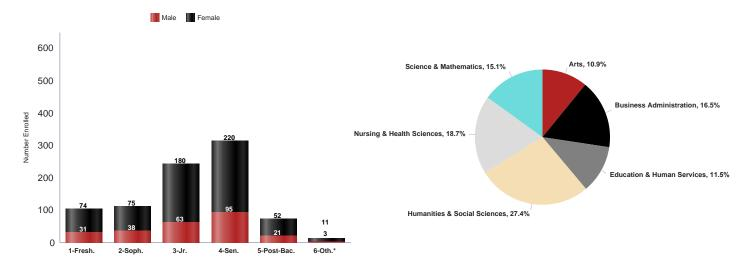


Note: Abbreviations used for space saving.

Source: VSU OIR Analysis of ADC Enrollment, November 2020.

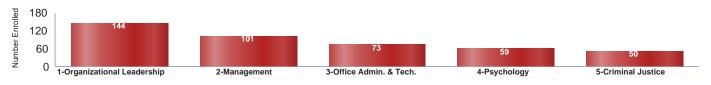
Undergraduate Adult Learners by Classification and Gender, Fall 2020

Undergraduate Adult Learners by College, Fall 2020

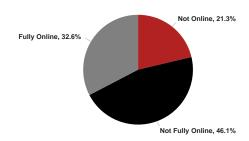


*Includes Joint Enrolled and Transient

Undergraduate Adult Learners by 5 Largest Declared Majors, Fall 2020

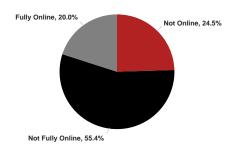


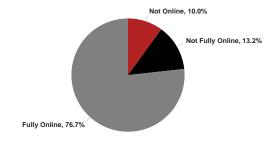
Total Enrollment for Distance Learning, Fall 2020



Undergraduate Enrollment for Distance Learning, Fall 2020

Graduate Enrollment for Distance Learning, Fall 2020

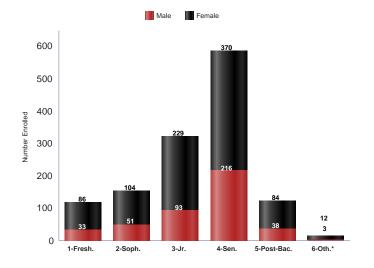


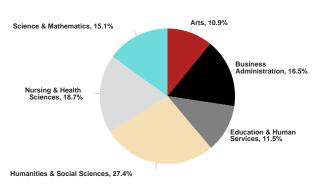


Source: VSU OIR Analysis of ADC Enrollment, March 2023.

Undergraduate Adult Learners by Classification and Gender, Fall 2020

Undergraduate Adult Learners by College, Fall 2020



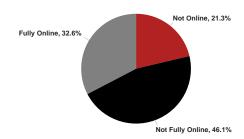


*Includes Joint Enrolled and Transient

Undergraduate Adult Learners by 5 Largest Declared Majors, Fall 2020

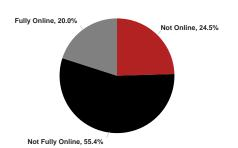


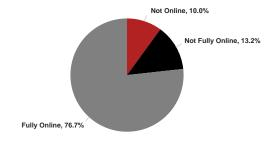
Total Enrollment for Distance Learning, Fall 2020



Undergraduate Enrollment for Distance Learning, Fall 2020

Graduate Enrollment for Distance Learning, Fall 2020





Source: VSU OIR Analysis of ADC Enrollment, November 2020.