

ENROLLMENT NEWSLETTER FOR FALL 2021

VALDOSTA STATE UNIVERSITY | OFFICE OF INSTITUTIONAL RESEARCH





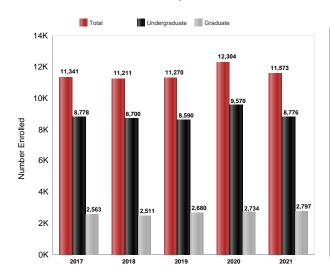


This information has been compiled by the Office of Institutional Research in an effort to provide useful and timely information to the Valdosta State University community. This information will be updated each semester, upon the availability of official data. Please contact the Office of Institutional Research with any questions regarding this publication.

FALL 2021 ENROLLMENT

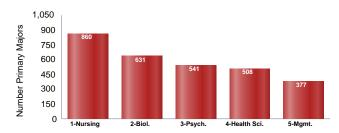
Total Enrollment, Fall 2017-21

Total Enrollment by Gender and Ethnicity, Fall 2021



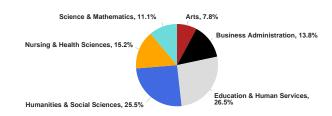
Ethnicity	Female	Female %	Male	Male %	Total	Total %
American Indian or Alaska Native	15	0.2%	3	0.1%	18	0.2%
Asian	103	1.3%	74	2.1%	177	1.5%
Black or African American	2,980	37.3%	1,237	34.4%	4,217	36.4%
Hawaiian/Pacific Islander	11	0.1%	2	0.1%	13	0.1%
Hispanic	709	8.9%	351	9.8%	1,060	9.2%
Multiracial	285	3.6%	145	4.0%	430	3.7%
Unknown	50	0.6%	33	0.9%	83	0.7%
White	3,829	48.0%	1,746	48.6%	5,575	48.2%
Total	7,982	100.0%	3,591	100.0%	11,573	100.0%

Total Enrollment by 5 Largest Declared Majors, Fall



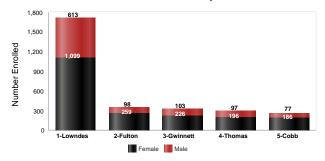
Note: Abbreviations used for space saving.

Total Enrollment by College, Fall 2021

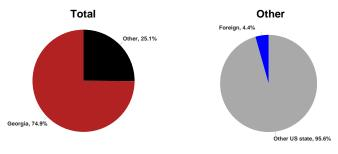


Note: The College of Humanities & Social Sciences includes undecided majors. Pre-business students are included in Business Administration. Pre-nursing students are included in Nursing.

Total Enrollment by Georgia Counties with Highest Enrollment and Gender, Fall 2021



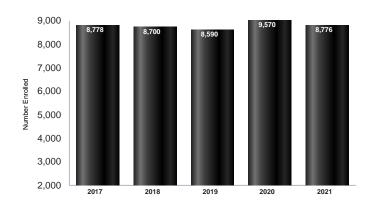
Total Enrollment by Residency, Fall 2021



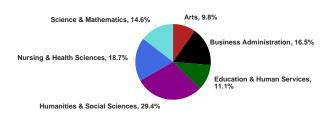
Note: Other includes Other U.S. State and Foreign students.

Source: VSU OIR Analysis of ADC Enrollment, December 2021.

Undergraduate Enrollment, Fall 2017-21

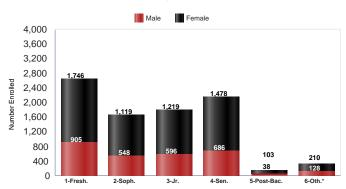


Undergraduate Enrollment by College, Fall 2021



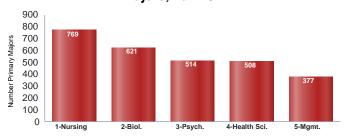
Note: The College of Humanities and Social Sciences includes undecided majors. Pre-business students are included in Business Administration. Pre-nursing students are included in Nursing.

Undergraduate Enrollment by Classification and Gender, Fall 2021



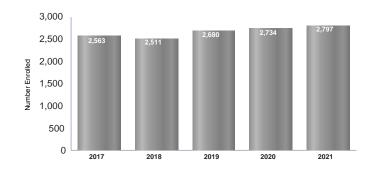
*Includes Joint Enrolled,Transient and Other. Abbreviations used for space saving.

Undergraduate Enrollment by 5 Largest Declared Majors, Fall 2021

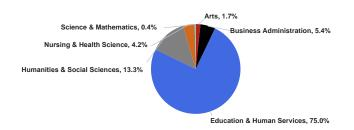


Note: Abbreviations used for space saving.

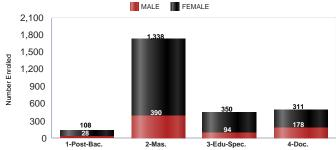
Graduate Enrollment, Fall 2017-21



Graduate Enrollment by College, Fall 2021

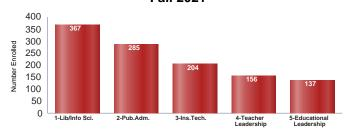


Graduate Enrollment by Classification and Gender, Fall 2021



Note: Abbreviations used for space saving.

Graduate Enrollment by 5 Largest Declared Majors, Fall 2021

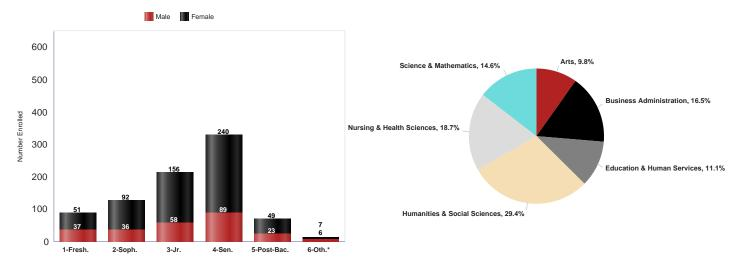


Note: Abbreviations used for space saving.

Source: VSU OIR Analysis of ADC Enrollment, December 2021.

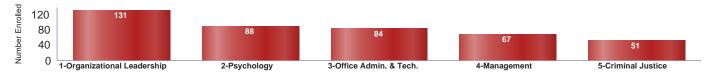
Undergraduate Adult Learners by Classification and Gender, Fall 2021

Undergraduate Adult Learners by College, Fall 2021

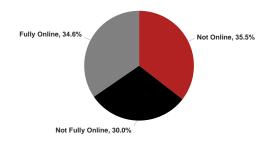


*Includes Joint Enrolled and Transient

Undergraduate Adult Learners by 5 Largest Declared Majors, Fall 2021



Total Enrollment for Distance Learning, Fall 2021



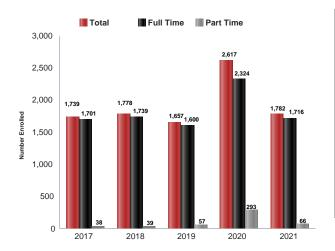
Undergraduate Enrollment for Distance Learning, Fall 2021

Graduate Enrollment for Distance Learning, Fall 2021



Source: VSU OIR Analysis of ADC Enrollment, March 2023.

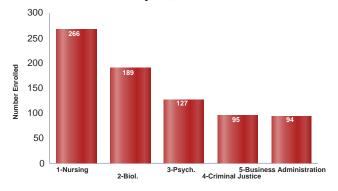
First-Time Freshmen Enrollment, Fall 2017-21



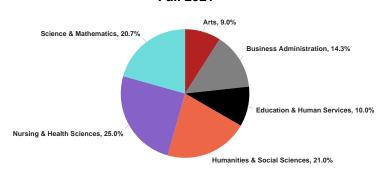
First-Time Freshmen Enrollment by Gender and Ethnicity, Fall 2021

Ethnicity	Female	Female %	Male	Male %	Total	Total %
American Indian or Alaska Native	2	0.2%	0	0.0%	2	0.1%
Asian	14	1.2%	10	1.7%	24	1.3%
Black or African American	531	44.2%	248	42.8%	779	43.7%
Hispanic	131	10.9%	62	10.7%	193	10.8%
Multiracial	48	4.0%	33	5.7%	81	4.5%
Unknown	2	0.2%	1	0.2%	3	0.2%
White	474	39.4%	226	39.0%	700	39.3%
Total	1,202	100.0%	580	100.0%	1,782	100.0%

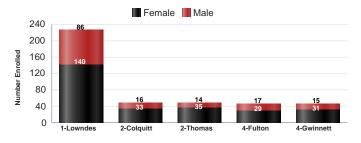
First-Time Freshmen by 5 Largest Declared Primary Majors, Fall 2021



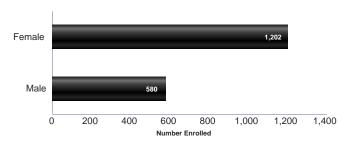
First-Time Freshmen Enrollment by Primary College, Fall 2021



First-Time Freshmen Enrollment of Georgia Counties with Highest Enrollment by Gender, Fall 2021



First-Time Freshmen Enrollment by Gender, Fall 2021



First-Time, Full-Time Freshmen Profile, Fall 2021

Average SAT
Critical Reading: 620
Math: 545

Total: 1165

Average ACT English: 20

Math: 19 Composite: 20

Average High School GPA

3.23

Source: VSU OIR Analysis of ADC Enrollment, December 2021.